# diceware Documentation

Release 0.10

**Uli Fouquet** 

1		3 4 4 7 8 8 8 9 10
2	2.1System Random2.2Real Dice	11 11 11 12
3	3.1 Option Names	15 15 16 16
4	4.1Retired Wordlists14.2Add Own Wordlists14.3Plain Wordlists14.4Numbered Wordlists2	17 18 18 19 20
5	5.1diceware main module5.2diceware.logger5.3diceware.config5.4diceware.wordlist	21 22 23 23 24
6	8	<b>27</b> 27

	6.2	0.9.6 (2018-12-19)	27				
	6.3	0.9.5 (2018-04-07)	27				
	6.4	0.9.4 (2018-02-27)	28				
	6.5	0.9.3 (2017-09-14)	28				
	6.6	0.9.2 (2017-09-14)	28				
	6.7	0.9.1 (2016-12-24)	28				
	6.8	0.9 (2016-09-14)	28				
	6.9	0.8 (2016-05-07)	29				
	6.10	0.7.1 (2016-04-21)	29				
	6.11	0.7 (2016-04-17)	29				
	6.12	0.6.1 (2015-12-15)	29				
	6.13	0.6 (2015-12-15)	29				
	6.14	0.5 (2015-08-05)	30				
	6.15	0.4 (2015-03-30)	30				
	6.16	0.3.1 (2015-03-29)	30				
	6.17	0.3 (2015-03-28)	30				
	6.18	0.2 (2015-03-27)	30				
	6.19	0.1 (2015-02-18)	30				
7	Indic	es and tables	31				
Py	Python Module Index						
In	dex		35				

Version: 0.10

## CHAPTER 1

diceware

#### Passphrases to remember...

#### I documentation I sources I issues

*diceware* is a passphrase generator following the proposals of Arnold G. Reinhold on http://diceware.com . It generates passphrases by concatenating words randomly picked from wordlists. For instance:

```
$ diceware
MyraPend93rdSixthEagleAid
```

The passphrase contains by default six words (with first char capitalized) without any separator chars. Optionally you can let *diceware* insert special chars into the passphrase.

diceware supports several sources of randomness (including real life dice) and different wordlists (including cryptographically signed ones).

- diceware
  - Install
  - Usage
  - What is it good for?
  - Is it secure?
  - Security Traps
    - \* Prefix Code
    - \* Reduced Entropy
  - Developer Install
    - \* Documentation Install

```
* Creating the Man Page

- Credits

- Links

- License
```

#### 1.1 Install

This Python package can be installed via pip:

```
$ pip install diceware
```

The exact way depends on your operating system.

## 1.2 Usage

Once installed, use --help to list all available options:

```
$ diceware --help
usage: diceware [-h] [-n NUM] [-c | --no-caps] [-s NUM] [-d DELIMITER]
                [-r SOURCE] [-w [NAME [NAME ...]]] [--dice-sides N] [-v]
                [--version]
                [INFILE]
Create a passphrase
positional arguments:
                        Input wordlist. `-' will read from stdin.
 INFILE
optional arguments:
                       show this help message and exit
 -h, --help
                       number of words to concatenate. Default: 6
 -n NUM, --num NUM
                       Capitalize words. This is the default.
 -c, --caps
  --no-caps
                       Turn off capitalization.
 -s NUM, --specials NUM
                       Insert NUM special chars into generated word.
 -d DELIMITER, --delimiter DELIMITER
                        Separate words by DELIMITER. Empty string by default.
 -r SOURCE, --randomsource SOURCE
                       Get randomness from this source. Possible values:
                        `realdice', `system'. Default: system
 -w [NAME [NAME ...]], --wordlist [NAME [NAME ...]]
                        Use words from this wordlist. Possible values: `de',
                        `de_8k', `en_adjectives', `en_eff', `en_nouns',
                        `en_securedrop', `pt-br'.
                        Wordlists are stored in the folder displayed below.
                        Default: en_eff
                       Be verbose. Use several times for increased verbosity.
 -v, --verbose
  --version
                       output version information and exit.
Arguments related to `realdice' randomsource:
 --dice-sides N
                 Number of sides of dice. Default: 6
```

(continues on next page)

(continued from previous page)

```
Wordlists are stored in <WORDLISTS-DIR>
```

With -n you can tell how many words are supposed to be picked for your new passphrase:

```
$ diceware -n 1
Thud

$ diceware -n 2
KnitMargo
```

You can *diceware* additionally let generate special chars to replace characters in the 'normal' passphrase. The number of special chars generated can be determined with the -s option (*default is zero*):

```
$ diceware -s 2
Heroic%unkLon#DmLewJohns
```

Here "%" and "#" are the special chars.

Special chars are taken from the following list:

```
~!#$%^&*()-=+[]\{}:;\"'<>?/0123456789
```

Please note that several special chars might replace the same original char, resulting in a passphrase with less special chars than requested.

With -d you can advise *diceware* to put a delimiter string between the words generated:

```
$ diceware -d "_"
Wavy_Baden_400_Whelp_Quest_Macon
```

By default we use the empty string as delimiter, which is good for copying via double click on Linux systems. But other delimiters might make your passphrases more readable (and more secure, see *Security Traps* below).

By default the single phrase words are capitalized, i.e. the first char of each word is made uppercase. This does not necessarily give better entropy (but protects against entropy loss due to non prefix code, see *Security Traps* below), and it might improve phrase readability.

You can nevertheless disable caps with the --no-caps option:

```
$ diceware --no-caps oceanblendbaronferrylistenvalet
```

This will leave the input words untouched (upper-case stays upper-case, lower-case stays lower-case). It does *not* mean, that all output words will be lower-case (except if all words of your wordlist are lowercase).

As the default lists of *diceware* contain only lower-case terms, here --no-caps means in fact lower-case only output, which might be easier to type on smart phones and similar.

diceware supports also different sources of randomness, which can be chosen with the -r <SOURCENAME> or --randomsource <SOURCENAME> option. Use the --help option to list all valid values for this option.

By default we use the random.SystemRandom class of standard Python lib but you can also bring your own dice to create randomness:

```
$ diceware -r realdice --dice-sides 6
Please roll 5 dice (or a single dice 5 times).
Enter your 5 dice results, separated by spaces: 6 4 2 3 1
```

(continues on next page)

1.2. Usage 5

(continued from previous page)

```
Please roll 5 dice (or a single dice 5 times).
Enter your 5 dice results, separated by spaces: 5 4 3 6 2
...
UnleveledSimilarlyBackboardMurkyOasisReplay
```

Normally dice have six sides. And this is also the default in *diceware* if you do not use --dice-sides. But if you do, you can tell how many sides (all) your dice have. More sides will lead to less rolls required.

We support even sources of randomness from other packages. See the documentation for more details.

diceware comes with an English wordlist provided by the EFF, which will be used by default and contains 7776 (=6^5) different words. This list is registered as en\_eff.

Additionally *diceware* comes with an English wordlist provided by @heartsucker, which contains 8192 different words. This list is based off the original diceware list written by Arnold G. Reinhold.

You can enable a certain (installed) wordlist with the -w option:

```
$ diceware --wordlist en_orig
YorkNodePrickEchoToriNiobe
```

See diceware --help for a list of all installed wordlists.

You can also build phrases from adjectives and nouns (yet in english only) using the included *en\_adjectives* and *en\_nouns* lists. For that you specify these two wordlists after each other:

```
$ diceware -n 1 -w en_adjectives en_nouns
TediousPerimeter
```

These adjective/noun phrases might be easier to memorize.

If you do not like the wordlists provided, you can use your own one. Any *INFILE* provided will be parsed line by line and each line considered a possible word. For instance:

```
$ echo -e "hi\nhello\n" > mywordlist.txt
$ diceware mywordlist.txt
HelloHelloHiHiHello
```

With dash (–) as filename you can pipe in wordlists:

```
$ echo -e "hi\nhello\n" | diceware - HiHiHelloHiHiHello
```

In custom wordlists we take each line for a valid word and ignore empty lines (i.e. lines containing whitespace characters only). Oh, and we handle even PGP-signed wordlists.

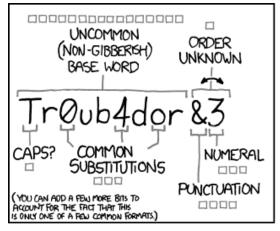
You can set customized default values in a configuration file .diceware.ini (note the leading dot) placed in your home directory. This file could look like this:

```
[diceware]
num = 7
caps = off
specials = 2
delimiter = "MYDELIMITER"
randomsource = "system"
wordlist = "en_securedrop"
```

The options names have to match long argument names, as output by --help. The values set must meet the requirements valid for commandline usage. All options must be set within a section [diceware].


## 1.3 What is it good for?

Normally, *diceware* passphrases are easier to remember than shorter passwords constructed in more or less bizarre ways. But at the same time *diceware* passphrases provide more entropy as xkcd can show with the famous '936' proof:














THROUGH 20 YEARS OF EFFORT, WE'VE SUCCESSFULLY TRAINED EVERYONE TO USE PASSWORDS THAT ARE HARD FOR HUMANS TO REMEMBER, BUT EASY FOR COMPUTERS TO GUESS.

The standard english wordlist of this *diceware* implementation contains  $7776 = 6^5$  different english words. It is the official EFF wordlist. compiled by Joseph Bonneau. Therefore, picking a random word from this list gives an entropy of nearly 12.9 bits. Picking six words means an entropy of 6 x 12.9 = 77.54 bits.

The special chars replacing chars of the originally created passphrase give some more entropy (the more chars you have, the more additional entropy), but not much. For instance, for a sixteen chars phrase you have sixteen possibilities to place one of the 36 special chars. That makes 36 x 16 possibilities or an entropy of about 9.17 you can add. To get an entropy increase of at least 10 bits, you have to put a special char in a phrase with at least 29 chars (while at the same time an additional word would give you 13 bits of extra entropy). Therefore you might think again about using special chars in your passphrase.

#### 1.4 Is it secure?

The security level provided by Diceware depends heavily on your source of random. If the delivered randomness is good, then your passphrases will be very strong. If instead someone can foresee the numbers generated by a random number generator, your passphrases will be surprisingly weak.

This Python implementation uses (by default) the random. SystemRandom source provided by Python. On Un\*x systems it accesses /dev/urandom. You might want to follow reports about manipulated random number generators in operating systems closely.

The Python API of this package allows usage of other sources of randomness when generating passphrases. This includes real dice. See the -r option.

## 1.5 Security Traps

There are issues that might reduce the entropy of the passphrase generated. One of them is the prefix code problem:

#### 1.5.1 Prefix Code

If the wordlist contains, for example, the words:

```
"air", "airport", "portable", "able"
```

and we switched off caps and delimiter chars, then diceware might generate a passphrase containing:

```
"airportable"
```

which could come from air-portable or airport-able. We cannot tell and an attacker would have less combinations to guess.

To avoid that, you can leave caps enabled (the default), use any word delimiter except the empty string or use the en\_eff wordlist, which was checked to be a prefix code (i.e. it does not contain words that start with other words in the list). The pt-br is also a secure prefix code.

Each of these measures is sufficient to protect you against the prefix code problem.

#### 1.5.2 Reduced Entropy

Overall, *diceware* is a kind of mapping input values, dice throws for instance, onto wordlist entries. We normally want each of the words in the wordlist to be picked for passphrases with the same probability.

This, however, is not possible, if the number of wordlist entries is not a power of dice sides. In that case we cut some words of the wordlist and inform the user about the matter. Reducing the number of words this way makes it easier for attackers to guess the phrase picked.

You can fix that problem by using longer wordlists.

## 1.6 Developer Install

Developers want to fork me on github:

```
$ git clone https://github.com/ulif/diceware.git
```

We recommend to create and activate a virtualeny first:

```
$ cd diceware/
$ virtualenv -p /usr/bin/python3.8 py38
$ source py38/bin/activate
(py38) $
```

We support Python versions 2.7, 3.4 to 3.9, and pypy.

Now you can create the devel environment:

```
(py38) $ python setup.py dev
```

This will fetch test packages (py.test). You should be able to run tests now:

```
(py38) $ py.test
```

If you have also different Python versions installed you can use tox for using them all for testing:

```
(py38) $ pip install tox # only once (py38) $ tox
```

Should run tests in all supported Python versions.

#### 1.6.1 Documentation Install

The docs can be generated with Sphinx. The needed packages are installed via:

```
(py38) $ python setup.py docs
```

To create HTML you have to go to the docs/directory and use the prepared Makefile:

```
(py38) $ cd docs/
(py38) $ make
```

This should generate the docs in docs/\_build/html/.

#### 1.6.2 Creating the Man Page

We provide a ReStructuredTexT template to create a man page. When the documentation engine is installed (Sphinx, see above), then you can create a manpage doing:

```
(py38) $ rst2man.py docs/manpage.rst > diceware.1
```

The template is mainly provided to ease the job of Debian maintainers. Currently, it is not automatically updated. Dates, authors, synopsis, etc. have to be updated manually. Information in the manpage may therefore be wrong, outdated, or simply misleading.

#### 1.7 Credits

Arnold G. Reinhold deserves all merits for the working parts of Diceware. The non-working parts are certainly my fault.

1.7. Credits 9

People that helped spotting bugs, providing solutions, etc.:

- Conor Schaefer (conorsch)
- Rodolfo Gouveia suggested to activate the --delimiter option.
- @drebs provided patches and discussion for different sources of randomness and the excellent pt-br wordlist. @drebs also initiated and performed the packaging of *diceware* for the Debian platform. Many kudos for this work! @drebs is also the official Debian maintainer of the *diceware* package.
- · @heartsucker hand-compiled and added a new english wordlist.
- dwcoder revealed and fixed bugs #19, #21, #23. Also showed sound knowledge of (theoretical) entropy. A pleasure to work with.
- George V. Reilly pointed to new EFF wordlists.
- lieryan brought up the prefix code problem.
- LogosOfJ discovered and fixed serious realdice source of randomness problem.
- Bhavin Gandhi fixed the confusing error message when an invalid input filename is given.
- · Simon Fondrie-Teitler contributed a machine-readable copyright file, with improvements from @anarcat
- Doug Muth fixed formatting in docs.

Many thanks to all of them!

#### 1.8 Links

- The Diceware home page. Reading definitely recommended!
- · fork me on github

#### **External Wordlists:**

- Diceware standard list by Arnold G. Reinhold.
- Diceware8k list by Arnold G. Reinhold.
- Diceware SecureDrop list by @heartsucker.
- EFF large list provided by EFF.
- English adjectives and nouns lists provided by NaturalLanguagePasswords.

#### 1.9 License

This Python implementation of Diceware, (C) 2015-2022 Uli Fouquet, is licensed under the GPL v3+. See file LI-CENSE for details.

"Diceware" is a trademark of Arnold G Reinhold, used with permission.

The copyright for the Diceware8k list is owned by Arnold G Reinhold. The copyright for the Diceware SecureDrop list are owned by @heartsucker. Copyright for the EFF large list by Joseph Bonneau and EFF. Copyright for the brazilian portuguese list by @drebs. Copyright for the english adjective and noun lists by NaturalLanguagePasswords. See file COPYRIGHT for details.

#### Sources of Randomness

The security of your passphrase depends naturally heavily on the source of randomness you use. If the source is good, it is really hard to predict your passphrase. If it is bad, your passphrase might be surprisingly easy to guess. *diceware* does not provide own pseudo-random number generators or similar. Instead we let you choose yourself the source of randomness you trust.

diceware supports different sources of randomness, which can be chosen with the -r <SOURCENAME> or --randomsource <SOURCENAME> option.

Use the --help option to list all valid values for the --randomsource option.

Python-developers can provide their own source of randomness. If their package is installed together with *diceware* (and their source is registered correctly), *diceware* will offer their source as valid option.

## 2.1 System Random

By default *diceware* uses the Python standard lib random. SystemRandom class to retrieve randomness. This class calls an OS-specific source of randomness that returns data normally unpredictable enough for our purposes. The quality of randomness therefore depends on the quality of your OS implementation.

As a user you can enforce the use of this source of randomness with the -r system option.

Please note that the Raspberry Pi is said to provide a hardware random number generator that delivers "real randomness". One has to enable it system-wide to make it the active source of randomness on a Raspberry Pi. If done properly, also randomSystemRandom (and hence *diceware*) should use good quality random numbers.

#### 2.2 Real Dice

diceware also supports real dice as source of randomness. You can pick this source of randomness with the -r realdice option.:

```
$ diceware -r realdice
Warning: entropy is reduced!
Please roll 5 dice (or a single dice 5 times).
What number shows dice number 1? 1
What number shows dice number 2? 2
What number shows dice number 3? 3
What number shows dice number 4? 4
What number shows dice number 5? 5
Warning: entropy is reduced!
Please roll 5 dice (or a single dice 5 times).
What number shows dice number 1? 2
What number shows dice number 2? 3
What number shows dice number 3? 3
What number shows dice number 4? 5
What number shows dice number 5? 1
What number shows dice number 5? 3
AnyDogmaShrikeSageSableHoar
```

If you see a warning "entropy is reduced!", this means that not the whole range of the wordlist you use can be put to account. Instead we use (in case of 5 rolls) the first 6^5 words only. If you use a wordlist with 6^n elements (for instance the original list with 7776 elements of Mr. Rheinhold), you will not get this warning.

Currently we support only 6-sided dice.

## 2.3 Bring Your Own Source (for developers)

diceware uses Python entry-points for looking up sources of randomness. That means you can write your own source of randomness in Python, register it in your own package and once both, your package and diceware are installed together on a system, your source of randomness will be offered and used by diceware (if the user selects it).

To build your own source of randomness you have to provide a class with a constructor that accepts a single *options* object. Furthermore a source of randomness has to provide a *choice(sequence)* method. It comes down to something like that:

```
class MySourceOfRandomness(object):
    "Tell about your source..."
    def __init__(self, options):
        # initialize, etc.

def choice(sequence):
        # return one of the elements in `sequence`
```

The *choice()* method will be called for each word of the passphrase and for each special char. Please do not make assumptions about the *sequence* passed to choice. It will be a list of "somethings" and be indexable.

If your source is ready, you can register it in the setup.py of your package like this:

```
# setup.py
...
setup(
```

(continues on next page)

(continued from previous page)

```
entry_points={
    'diceware_random_sources': [
        'mysrc = mypkg.sources:MySourceOfRandomness',
        # add more sources of randomness here...
    ],
    }
}
```

Here we assume that you defined MySourceOfRandomness in a package mypkg and a module called sources.

Once this package is installed, you can run diceware like this:

```
$ diceware -r mysrc
```

and your source of randomness will be used.

## CHAPTER 3

## **Configuration Files**

You can use configuration files to persistently override built-in defaults and make your custom settings the default. *diceware* configuration files follow simple .ini-style and look like this:

```
[diceware]
num = 3
caps = off
specials = 2
delimiter = "MYDELIMITER"
randomsource = system
wordlist = "en"
dice_sides = 6
```

These settings would mean that by default phrases with three words (instead six) would be created. Commandline options, however, override config file settings. So, with the settings above:

```
$ diceware
Duma7YDELIMITER56MYDE^IMITERJock
```

we will get three-word phrases while with:

```
$ diceware --delimiter=F00
AmuseF00]us(F0018th
```

we will override the config file setting for delimiter. Other settings from config file are still valid.

## 3.1 Option Names

The options names have to match long argument names, as output with --help. The values set must meet the requirements valid for commandline usage.

You can use all or only some (or none) of the above options. Please note that other entries, providing unknown option names, are ignored. That means that also typos might lead to ignored entries.

Please note, that all options must be set within a section [diceware].

## 3.2 Config File Name and Path

Currently, we look for configuration files only in the calling users' home directory. The file must be called:

```
.diceware.ini
```

(please note the leading dot). If such a file is missing, build-in defaults apply.

## 3.3 Option Values

The option values set can be strings, integers, or boolean values.

diceware accepts yes, no, 1, 0, true, false, on, and off as boolean values.

Some options require their setting to be taken from a fixed set of names/values, for instance the randomsource option. You can normally get the allowed values from calling diceware —help.

String-based options (like delimiter) accept values enclosed in quotes to allow whitespace-only values.

If some value cannot be parsed, an exception is raised.

## CHAPTER 4

#### Wordlists

The passphrases generated by *diceware* naturally depend on the set of words used, the wordlists. *diceware* comes with some wordlists out-of-the-box, that might be a good choice for usual private use.

**Warning:** We do *not* use the diceware standard wordlist, but the long EFF wordlist (see below), because it is more secure and more comfortable to use.

Currently (v0.10) we provide the following lists:

• *de* (7776/6^5 words)

A list of German words, suitable for use with dice. Generated with *diceware-list* based on wordlists from Institut für Deutsche Sprache, Mannheim and filtering blacklists. This list provides the prefix property.

• de 8k (8192/2^13 words)

A longer list of German words, suitable for use with machines, nerds, and other binary-geared entities. Generated with *diceware-list* based on wordlists from Institut für Deutsche Sprache, Mannheim and filtering blacklists. This list provides the prefix property.

• *en\_eff* (7776/6^5 words, default)

This is the long EFF wordlist as published by the Electronic Frontier Foundation in mid-2016 and used by default. They put real scientific effort into the creation of this list which might considerably ease the use of passphrases generated with it. When using real dice (or other six-based randomness generators) use is definitely recommended!

It was the first list in *diceware* that provided the prefix property. That means it contains no word which is a prefix of another word. Lists without this property might provide a slightly decreased entropy.

• en\_securedrop (8192/2^13 words)

We provide a hand-crafted *en\_securedrop* wordlist provided by @Heartsucker. It contains 8,192 english words and phrases. This list is based on the diceware standard wordlist and extended to offer better memorizable words. Please see https://github.com/heartsucker/diceware for details. The name *en\_securedrop* refers to the securedrop project.

en\_adjectives (1296/6^4 words)

A list of english adjectives. This list is relatively short and should be used together with other lists – for instance the *en\_nouns* list – to provide a sufficient security level. List provided from the NaturalLanguagePasswords project.

• en nouns (7776/6^5 words)

A list of english nouns. Can be used together with other lists – for instance the *en\_adjectives* list to form natural language phrases. List provided from the NaturalLanguagePasswords project.

• *pt-br* (7776/6^5 words)

A list of brazilian portugese words, carefully crafted by @drebs. This list contains no overshort words. It also provides the prefix property.

You can pick wordlists to use with the -w or --w or dlist option. Lists with 7776 words are made for six-sided dice (7776 = 6^5) while lists with 8192 (2^13) words are made for machines and 2-sided coins.

You can also select several wordlists at once. In that case each "word" of the generated passphrase consists of one word from each of the lists in the order given.

#### Example:

```
$ diceware -w en_adjectives en_nouns -n 2 -d '-' lax-toast-strong-reason
```

We get two "words" (*lax-toast* and *strong-reason*) each consisting of a leading adjective and a trailing noun. If you'd prefer the Yoda style, you could change that order:

```
$ diceware -w en_nouns en_adjectives -n 2 -d '-' grains-honest-oxidant-happy
```

Ich such term (like oxidant-happy) provides an entropy of about 23 bits.

#### 4.1 Retired Wordlists

Some wordlists have been removed from *diceware*, because they contained bad language and words, users might be uncomfortable with.

• en (8192 words, removed in v0.10)

The so-called 8k wordlist from Mr. Reinhold as published on http://diceware.com/. It was something like the canonical wordlist for use with binary-geared entities like computers or nerds.

• *en\_orig* (7776 words, removed in v0.10)

This is the diceware standard wordlist as provided by Mr. Reinhold. Something like the canonical list in former times. There are now considerable alternatives.

None of these lists provide the prefix property. They also provide overshort terms, i.e. words that are so short, that they can lead to passphrases that are easier to break by checking all char combinations than to try all combinations of words in the wordlist.

#### 4.2 Add Own Wordlists

You can use any wordlist you like. Simply give the filename and it will be used:

```
$ diceware mywordlist.txt
HiHelloHelloHiHiHi
```

You can even pipe-in dynamic wordlists. Just use the dash – as filename:

```
$ cat mywordgenerator.sh | diceware - HiHiHelloHiHiHello
```

for instance.

Of course you have to give the filenames of your files with each call to diceware.

But, if you want to store a wordlist persistently, you can do so too.

The wordlists we offer for use with *diceware* are all stored in a single folder. The exact location is output by ——help at the very end:

```
$ diceware --help
...
Wordlists are stored in /some/path/to/folder
```

Just put your own wordlists into this folder (here: /some/path/to/folder) and rename the file to something like wordlist\_MY\_SPECIAL\_NAME.txt. Afterwards you can pick your wordlist by running:

```
$ diceware -w MY_SPECIAL_NAME
```

diceware will use this file of yours then to create a passphrase. Please note that diceware only accepts files that are named like:

```
wordlist_NAME.txt
```

or:

```
wordlist_OTHER_NAME.asc
```

I.e. we expect wordlist\_at the beginning and some filename extension like .txt at the end. Furthermore names must not contain funny characters. In fact we accept regular letters, dashes, numbers, and underscores only. Files that do not follow these naming convention are ignored.

A list of all available wordlist names can also be retrieved with --help. See the --wordlist explanation.

#### 4.3 Plain Wordlists

Out of the box, *diceware* supports plain wordlists, PGP-signed wordlists, and numbered wordlists. Plain wordlists look like this:

```
termone
termtwo
anotherterm
```

Each line in such a file is considered a word of the wordlist. Empty lines are ignored.

Whitespaces are allowed if they are not at the beginning or end of a line, stripped off otherwise.

4.3. Plain Wordlists

#### 4.4 Numbered Wordlists

Numbered wordlists contain numbers in each line, telling a sequence of dice rolls like so:

```
11111 aterm
11112 anotherterm
...
```

diceware detects such lines and in this case extracts aterm and another term as wordlist entries.

Apart from simple digits written next to each other, diceware also accepts numbers separated by dashes like this:

which is handy when working with wordlists for dice with more than 9 sides.

## 4.5 PGP-signed Wordlists

PGP-signed wordlists are wordlists (ordinary or numbered ones), that have been cryptographically signed with PGP or GPG. They look like this:

```
----BEGIN PGP SIGNED MESSAGE----
Hash: SHA512

foo
bar
baz
----BEGIN PGP SIGNATURE----
Version: GnuPG v1

iJwEAQEKAAYFAlW00GEACgkQ+5ktCoLaPzSutwP8DVgdjBFqRXNKaZlvd8pR+P3k
8xx5XLC00FwZQFx4Ls8x13+/xfvCNxCGSZjD6BGPzNZCK7bmQQYWcrsoEyX5jAC3
dXjAPj0nct/PkJQlrUjUI2qr00dFfU7sRj0Gn9TOlQQkKoQVwy7pY/6HaScGNepL
J8BNUPYdOWeVgxY1jSY=
=WXfu
-----END PGP SIGNATURE-----
```

and are normally stored with the .asc filename extension. Signed wordlists can be verified to detect changes, although this is not automatically done by *diceware*.

**Warning:** Diceware does *not* automatically verify PGP-signed files.

## CHAPTER 5

API

diceware code is geared towards commandline usage. You can, however, use it from Python. The API docs are here to assist you with that.

For using *diceware* in your own, *setuptools*-based Python project, you can add it as an install requirement in setup. py of your project:

Of course there are other ways to make diceware available.

#### 5.1 *diceware* main module

```
diceware - rememberable passphrases
diceware.SPECIAL_CHARS = '~!#$%^&*()-=+[]\\{}:;"\'<>?/0123456789'
    Special chars inserted on demand
diceware.get_passphrase(options=None)
    Get a diceware passphrase.
    options is a set of arguments as provided by argparse.OptionParser.parse_args().
```

The passphrase returned will contain options.num words delimited by options.delimiter and options.specials special chars.

For the passphrase generation we will use the random source registered under the name *options.randomsource* (something like "system" or "dice").

If options.caps is True, all words will be caps.

If *options.infile*, a file descriptor, is given, it will be used instead of a 'built-in' wordlist. *options.infile* must be open for reading.

```
diceware.get_random_sources()
```

Get a dictionary of all entry points called diceware\_random\_source.

Returns a dictionary with names mapped to callables registered as *entry\_point's for the ''dice-ware\_randomsource'* group.

Callables should accept *options* when called and return something that provides a *choice(sequence)* method that works like the respective method in the standard Python lib *random* module.

```
diceware.handle_options(args)
```

Handle commandline options.

```
diceware.insert_special_char(word, specials='~!#$%^&*()-=+[]\\]:;"\'<>?/0123456789', rnd=None)
```

Insert a char out of specials into word.

rnd, if passed in, will be used as a (pseudo) random number generator. We use .choice() only.

Returns the modified word.

```
diceware.main(args=None)
```

Main programme.

Called when diceware script is called.

args is a list of command line arguments to process. If no such args are given, we use sys.argv.

```
diceware.print_version()
```

Output current version and other infos.

## 5.2 diceware.logger

logging – output status and other data.

The *logger* provided in this module is meant to be used by other components for messages to users.

It is named "ulif.openoffice" and can, as a singleton, be retrieved by calling standard lib log-ging.getLogger("ulif.diceware").

By default it provides a *logging.NullHandler* as libraries normally do. Other components might add other handlers.

```
diceware.logger.configure(verbosity=None)
```

Configure global diceware logger.

verbosity sets the diceware logger verbosity. 0 enables info mode, while all numbers > 2 enable debug mode.

If no *verbosity* is given, we leave the logging level untouched.

```
diceware.logger.logger = <logging.Logger object>
```

Logger that can be used for all diceware related messages.

22 Chapter 5. API

23

## 5.3 diceware.config

```
config - diceware configuration
```

diceware is configurable via commandline, configuration files and direct API calls.

```
diceware.config.RE_WLIST_NAME = <_sre.SRE_Pattern object>
    valid wordlist names
```

Get config values found in files from path\_list.

Read files in *path\_list* config files and return option values from section section as regular dictionary.

We only accept values for which a default exists in *defaults\_dict*. If *defaults\_dict* is None we use OPTIONS\_DEFAULTS.

Values are interpolated to have same value type as same-named values from *defaults\_dict* if they are integers or boolean

String/text values are stripped from preceding/trailing quotes (single and double).

```
\verb|diceware.config.get_configparser| (path\_list=None)
```

Parse *path\_list* for config values.

If no list is given we use *valid\_locations()*.

Return a list of paths read and a config parser instance.

```
diceware.config.string_to_wlist_list(text)
```

Split string into list of valid wordlist names.

```
diceware.config.valid locations()
```

The list of valid paths we look up for config files.

#### 5.4 diceware.wordlist

wordlist.py - special handling of wordlists.

```
diceware.wordlist.MAX_IN_MEM_SIZE = 20971520
```

Maximum in-memory file size in bytes (20 MB).

This value is used when creating temporary files replacing unseekable input streams. If an input file is larger, we write to disk.

```
diceware.wordlist.RE_NUMBERED_WORDLIST_ENTRY = <_sre.SRE_Pattern object>
    A regular expression matching numbered entries in wordlists.
```

```
diceware.wordlist.RE_VALID_WORDLIST_FILENAME = <_sre.SRE_Pattern object>
    A regular expression describing valid wordlist file names.
```

```
diceware.wordlist.RE_WORDLIST_NAME = <_sre.SRE_Pattern object>
```

A regular expression matching allowed wordlist names. We allow names that cannot easily mess up filesystems.

```
class diceware.wordlist.WordList(path)
```

A word list contains words for building passphrases.

path is the path of the wordlist file. With single dash (-) as path, we read from sys.stdin.

5.3. diceware.config

In case input comes from stdin, we write the input stream into a file if the content length is larger than MAX\_IN\_MEM\_SIZE. Otherwise, the wordlist is kept in memory.

Wordlist files are expected to contain words, one word per line. Empty lines are ignored, also whitespaces before or trailing a line are stripped. If a "word" contains inner whitespaces, then these are preserved.

The input file can be a signed wordlist. Signed wordlists are expected to be ordinary lists of words but with ASCII armored signatures (as described in RFC 4880).

In case of signed wordlists the signature headers/footers are stripped and the contained list of words is read.

WordList are generators. That means, that you can retrieve the words of a wordlist by iterating over an instance of *WordList*.

#### is\_signed()

check, whether this file is cryptographically signed.

This operation is expensive and resets the file descriptor to the beginning of file.

#### refine\_entry(entry)

Apply modifications to form a proper wordlist entry.

Refining means: strip() *entry* remove escape-dashes (if this is a signed wordlist) and extract the term if it is preceded by numbers.

```
diceware.wordlist.get_wordlist_names()
```

Get a all names of wordlists stored locally.

```
diceware.wordlist.get_wordlist_path(name)
```

Get path to a wordlist file for a wordlist named *name*.

The *name* string must not contain special chars beside –, \_, regular chars A-Z (upper or lower case) or numbers. Invalid names raise a ValueError.

If a path with the given name (names are not filenames here) does not exist, *None* is returned.

```
diceware.wordlist.get_wordlists_dir()
```

Get the directory in which word lists are stored.

## 5.5 diceware.random sources

Sources of randomness.

Please register all sources as entry point in setup.py. Look out for "SystemRandomSource" for an example.

For developers of interfaces to other sources of randomness: Currently, you can extend *diceware* random sources by registering a class, that provides a suitable <u>\_\_init\_\_(self, options)</u> and a *choice(self, sequence)* method. Optionally, you can also provide a *classmethod* called update\_arparse that will get the possibility to update the *arg-parser.ArgumentParser* used by *diceware*.

The \_\_init\_\_ method of your class will be called with *options*, a set of options as parsed from the commandline. The initialization code can use the options to determine further actions or ignore it. The \_\_init\_\_ method is also the right place to ask users for one-time infos you need. This includes infos like the number of sides of a dice, an API key for random.org or other infos that should not change between generating different words (but might change from one *diceware* call to the next).

The *choice* method then, will get a sequence of chars, strings, or numbers and should pick one of them based on the source of randomness intended to be utilized by your code. If further user interaction is required, *choice* might also ask users for input or similar. Typically, *choice* is called once for each word and once for each special char to generate.

24 Chapter 5. API

If you want to manage own commandline options with your plugin, you can implement a *classmethod* called update\_argparser(parser) which gets an *argparse*. Argument Parser instance as argument (no pun intended).

Finally, to register the source, add some stanza in setup.py of your project that looks like:

Here the *myrandom* and *myothersrc* lines register random sources that (if installed) *diceware* will find on startup and offer to users under the name given. In the described case, users could do for instance:

```
diceware -r myrandom
```

and the random source defined in the given class would be used for generating a passphrase.

```
class diceware.random_sources.RealDiceRandomSource(options)
```

A source of randomness working with real dice.

```
choice (sequence)
```

Pick one item out of sequence.

```
get num rolls(seg len)
```

Compute how many dice rolls we need to pick a value from a sequence

```
pre_check (num_rolls, sequence)
```

Checks performed before picking an item of a sequence.

We make sure that *num\_rolls*, the number of rolls, is in an acceptable range and issue an hint about the procedure.

```
class diceware.random_sources.SystemRandomSource(options)
```

A Random Source utilizing the standard Python SystemRandom call.

As time of writing, SystemRandom makes use of /dev/urandom to get fairly useable random numbers.

This source is registered as entry\_point in setup.py under the name 'system' in the diceware\_random\_sources group.

The constructor will be called with options at beginning of a programme run if the user has chosen the respective source of random.

The SystemRandomSource is the default source.

```
choice (sequence)
```

Pick one item out of *sequence*.

The sequence will normally be a sequence of strings (wordlist), special chars, or numbers.

Sequences can be (at least) lists, tuples and other types that have a *len*. Generators do not have to be supported (and are in fact not supported by this source).

This method should return one item of the *sequence* picked based on the underlying source of randomness.

In the long run, the choice should return each sequence item (i.e.: no items should be 'unreachable').

It should also cope with any length > 0 of *sequence* and not break if a sequence is "too short" or "too long". Empty sequences, however, might raise exceptions.

26 Chapter 5. API

## CHAPTER 6

### Changes

### 6.1 0.10 (2022-02-15)

- Officially support Python 3.8 and Python 3.9.
- Removed official support for pypy2, Python 2.6, and Python 3.3.
- Allow to specify several wordlists in order to create syntactical valid phrases.
- Also added first wordlists with english adjectives/nouns to generate for instance <adjective-noun> phrases that
  are easier to memorize.
- When using real dice, allow entering of several rolls at once. Patch from Adin Hoyle.
- Added german wordlists.
- Added carefully compiled brazilian portugese wordlist. Kudos to @drebs.
- Removed original diceware wordlists temporarily, for containing bad terms (#85)

## 6.2 0.9.6 (2018-12-19)

- Officially support Python 3.7.
- Fixed #51: Fix to formatting of list in Wordlists section. Kudos to Doug Muth.

## 6.3 0.9.5 (2018-04-07)

- Fixed #28: use Debian-compliant, machine-readable copyright format. Kudos to Simon Fondrie-Teitler and @anarcat.
- Fixed #48: Clarify trademark status of diceware. Mr. Reinhold granted permission to use the name 'Diceware' in this project and under the conditions listed in the issue comments. Many thanks to him!

#### 6.4 0.9.4 (2018-02-27)

- Set default logging level to ERROR (was: CRITICAL)
- Fixed #44: provide a short and readable file-not-found message (many thanks to bhavin192)
- Fixed #45: clean up logging handlers after test runs.
- Removed date-dependent tests from default test suite. Run py.test -m '' or tox to run them.

### 6.5 0.9.3 (2017-09-14)

· Fix broken test.

## 6.6 0.9.2 (2017-09-14)

- Fixed #33. Make *en\_eff* the new default wordlist. This results in slightly decreased entropy per word (12.92 bits instead of 13.0), but provides prefix code and better memorizable words. Thanks to @anarcat for the suggestion.
- Fixed #35. Make realdice source of randomness provide an equal distribution of roll numbers even for sequences shorter than number of dice sides.
- · Added a man page.
- Support Python 3.6.
- Import ConfigParser instead of SafeConfigParser if the latter is an alias of the former.
- Fixed #37. Ensure file descriptors are closed properly.
- Fixed #38. Get wordlists dir by function (instead of const) to allow reproducible builds. Kudos go to @drebs, again.

## 6.7 0.9.1 (2016-12-24)

- Fixed #32, in docs tell that --no-caps option does not generate lower-case terms.
- Fixed #31, broken *realdice* source of randomness. *argparse* related bug, Bug was discovered and fixed by @LogosOfJ, thanks a lot!
- Fixed #29. Tell about code prefix problem in README.
- Activated logging. Using verbose will result in additional output.

## 6.8 0.9 (2016-09-14)

- Added *-dice-sides* option to tell how many sides used dices provide.
- Changed API interface of get\_config\_dict() to allow more flexible handling of config files.
- Support different verbosity levels.

- Added new wordlist en\_eff. It is a 7776-terms list provided by the Electronic Frontier Foundation. See https://www.eff.org/deeplinks/2016/07/new-wordlists-random-passphrases for details. Thanks to George V. Reilly for hinting!
- Fixed #27. Allow dashes in numbered wordlists. Yet, these looked like 1234 myterm. We now also accept 1-2-3-4 myterm.

### 6.9 0.8 (2016-05-07)

- Closed #23. @dwcoder provided a fix that allows use of whitespace-only values in diceware config files if they are enclosed in quotes.
- Fixed #21. @dwcoder revealed and fixed (again!). This time *-caps* and *-no-caps* settings did not work properly when set in CLI or in *.diceware.ini* config file.
- Shortened real-dice randomness source.
- Added logger as common interface to send messages to users.
- New dependency: sphinx\_rtd\_theme for generating docs. This theme was formerly a dependency of Sphinx.

## 6.10 0.7.1 (2016-04-21)

• Fixed #19. @dwcoder revealed and fixed a nasty bug in the real-dice randomness-source. Thanks a lot!

## 6.11 0.7 (2016-04-17)

- Added sample .diceware.ini.
- Added new english wordlist en\_securedrop. This is the new default list. Thanks to heartsucker who compiled and added the list.
- Remove support for Python 3.2. Several packages we depend on for testing and sandboxing stopped Python 3.2 support. We follow them.

## 6.12 0.6.1 (2015-12-15)

- Minor doc changes: add separate config file docs.
- Fix docs: the default wordlist is named en. Some docs were not up-to-date in that regard.

## 6.13 0.6 (2015-12-15)

- Officially support Python 3.5.
- Tests do not depend on *pytest-cov*, *pytest-xdist* anymore.
- Support configuration files. You can set different defaults in a file called .diceware.ini in your home directory.
- Renamed wordlist en\_8k to en as it serves as the default for english passphrases.

### 6.14 0.5 (2015-08-05)

- New option -r, --randomsource. We support a pluggable system to define alternative sources of randomness. Currently supported sources: "system" (to retrieve randomness from standard library, default) and realdice, which allows use of real dice.
- New option -w, --wordlist. We now provide several wordlists for users to choose from. Own wordlists could already be fed to *diceware* before. By default we still use the 8192 words list from http://diceware.com.
- Rename SRC\_DIR to WORDLISTS\_DIR (reflecting what it stands for).
- Use also flake8 with tox.
- Pass *options* to *get\_passphrase()* instead of a bunch of single args.
- Output wordlists dir in help output.

### 6.15 0.4 (2015-03-30)

• Add -delimiter option (thanks to Rodolfo Gouveia).

### 6.16 0.3.1 (2015-03-29)

- Turned former *diceware* module into a Python package. This is to fix bug #1 Wordlists aren't included during installation, this time really. Wordlists will from now on be stored inside the *diceware* package. Again many thanks to conorsch who digged deep into the matter and also came up with a very considerable solution.
- Use readthedocs theme in docs.

## 6.17 0.3 (2015-03-28)

- Fix bug #1 Wordlists aren't included during installation . Thanks to conorsch
- Add –version option.

## 6.18 0.2 (2015-03-27)

- Minor documentation changes.
- Updated copyright infos.
- Add support for custom wordlists.

## 6.19 0.1 (2015-02-18)

· Initial release.

# $\mathsf{CHAPTER}\ 7$

## Indices and tables

- genindex
- modindex
- search

## Python Module Index

### d

diceware, 21 diceware.config, 23 diceware.logger, 22 diceware.random\_sources, 24 diceware.wordlist, 23

34 Python Module Index

## Index

С	M					
choice() (diceware.random_sources.RealDiceRandomSourcen() (in module diceware), 22						
matha d. 25	MAY IN MEM CITE (in module diamana wordligt) 22					
choice() (diceware.random_sources.SystemRandomSoumethod), 25	P P					
configure() (in module diceware.logger), 22	<pre>pre_check() (diceware.random_sources.RealDiceRandomSource</pre>					
D	method), 25					
	<pre>print_version() (in module diceware), 22</pre>					
diceware (module), 21	D					
diceware.config (module), 23	R					
diceware.logger(module), 22	RE_NUMBERED_WORDLIST_ENTRY (in module dice-					
diceware.random_sources(module), 24	ware.wordlist), 23					
diceware.wordlist(module), 23	RE_VALID_WORDLIST_FILENAME (in module dice- ware.wordlist), 23					
	RE_WLIST_NAME (in module diceware.config), 23					
<pre>get_config_dict() (in module diceware.config), 23</pre>	RE_WORDLIST_NAME (in module diceware.wordlist),					
<pre>get_configparser() (in module diceware.config),</pre>	23					
23	RealDiceRandomSource (class in dice-					
<pre>get_num_rolls()</pre>	ware.random_sources), 25					
method), 25	refine_entry() (diceware.wordlist.WordList					
get_passphrase() (in module diceware), 21	method), 24					
get_random_sources() (in module diceware), 22	S					
get_wordlist_names() (in module dice-	_					
ware.wordlist), 24	SPECIAL_CHARS (in module diceware), 21					
<pre>get_wordlist_path() (in module dice-</pre>	string_to_wlist_list() (in module dice-					
ware.wordlist), 24	ware.config), 23					
get_wordlists_dir() (in module dice-	SystemRandomSource (class in dice- ware.random_sources), 25					
ware.wordlist), 24	ware.random_sources), 25					
Н	V					
handle_options() (in module diceware), 22	valid_locations() (in module diceware.config), 23					
1	W					
<pre>insert_special_char() (in module diceware), 22</pre>	WordList (class in diceware.wordlist), 23					
is_signed() (diceware.wordlist.WordList method), 24						
L						

logger (in module diceware.logger), 22